Lotte Shopping Co., Ltd.







Lotte Shopping Co., Ltd

Disclaimer

The information contained in this presentation has not been independently verified. No representation or warranty express or implied is made as to, and no reliance should be placed on, the fairness, accuracy, completeness or correctness of the information or opinions contained herein. It is not the intention to provide, and you may not rely on this presentation as providing, a complete or comprehensive analysis of Lotte Shopping Co., Ltd.'s financial or trading position or prospects. The information and opinions in this presentation are provided as at the date of this presentation and are subject to change without notice. None of Lotte Shopping nor any of its respective affiliates, advisors or representatives shall have any liability whatsoever (in negligence or otherwise) for any loss howsoever arising from any use of this presentation.

Some of the information in this presentation may contain projections or other forward-looking statements regarding future events or the future financial performance of Lotte Shopping, as defined in the safe harbour provisions of the U.S. Private Securities Litigation Reform Act of 1995. Such forward-looking statements can be identified by the use of forward-looking terminology such as "anticipates", "approximately", "are expected to", "believes", "expects", "intends", "may", "seeks", "should", "will", "will continue", would be" or similar expressions or the negative thereof or other variations thereof or comparable terminology. These forward-looking statements include all matters that are not historical facts, and actual results may differ materially. Lotte Shopping undertakes no obligation to update or revise any forward-looking statements, whether as a result of new information, future events or otherwise.

Financial information presented herein are being reviewed by our independent auditor, and such figures are subject to change.

This presentation does not constitute an offer or invitation to purchase or subscribe for any securities and no part of it shall form the basis of or be relied upon in connection with any contract, commitment or investment decision in relation thereto.

The shares of Lotte Shopping have not been, and will not be, registered under the U.S. Securities Act of 1933, as amended (the "Securities Act), or the securities laws of any state of the United States or other jurisdiction and may not be offered or sold within the United States, except pursuant to an exemption from, or in a transaction not subject to, the registration requirements of the Securities Act and any applicable state or local securities laws.

The following presentation may not be forwarded or distributed to any other person and may not be reproduced in any manner whatsoever. Any forwarding, reproduction or distribution of this presentation in whole or in part is unauthorized and may result in a violation of the Securities Act or the applicable laws of other jurisdictions.

FY09 Earnings Results

- Operating profit growth beats market consensus: +22.2%(4Q), + 14.4%(FY09)
- Strong top line growth: +12.1% (4Q), +10.0%(FY09)
- Expanded core businesses
 - 1 department store(GwangBok); 6 discount stores; 80 supermarkets: 1 outlet(GwangJu Suwan)
- Outstanding profitability improvement in discount store
 - Discount Store SSS: +3.4%(4Q), -0.4%(FY09)
 - OPM for stores operated over 2 years : $2.6\% \rightarrow 6.0\%$ (4Q,yoy), $3.4\% \rightarrow 5.4\%$ (FY09,yoy)
- Made strategic acquisitions to strengthen business portfolio
 - Times in China (68 stores)
 - Buy the Way (1,472 stores)

Lotte Shopping at a Glance

Lotte Shopping Co.,Ltd

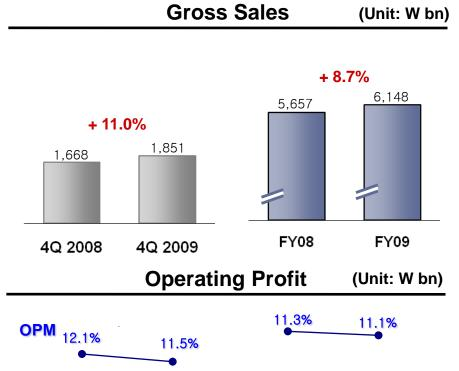
Financial Results

(Unit: KRW bn, %)

	4Q 2009	4Q 2008	2008 vs. 2009	FY09	FY08	2008 vs. 2009
Gross Sales	3.4tr	3.0tr	+12.1%	12.0tr	10.9tr	+10.0%
Operating Profit	260	213	+22.2%	879	768	+14.4%
Profit before tax	249	211	+17.9%	946	925	+2.2%
Net Profit	184	225	-18.4%	722	743	-2.9%

Department Stores: 'Outstanding Performance celebrating 30th Anniversary

Lotte Shopping Co., Ltd



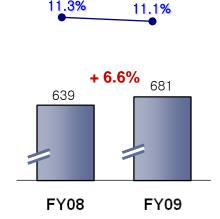
+ 5.5%

199

4Q 2008

212

4Q 2009



Key points – 4Q09 & FY09

- Sales growth +11.0%(4Q,yoy), +8.7%(FY09,yoy)
- SSS: +8.7%(4Q,yoy), +6.1%(FY09,yoy)
- EBITDA margin

FY	80	FY 09				
4Q	FY 08	4Q	FY 09			
14.7%	13.9%	14.0%	13.9%			

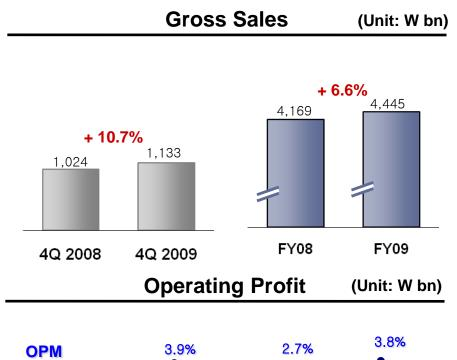
OPM of stores operated over 2 years

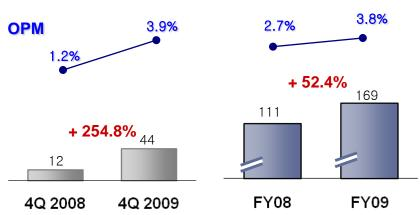
FY	08	FY 09				
4Q	FY 08	4Q	FY 09			
12.9%	11.7%	12.5%	11.9%			

- Weak operating profit margin due to :
- 1) New store expansion
- 2) 30th anniversary promotion cost
- 3) Increase in credit card commission
- Opened GwangBok Store(December)

Discount Stores: 'Dramatic margin improvement'

Lotte Shopping Co.,Ltd





Key points – 4Q08 & FY08

- Sales growth +10.7% (4Q yoy), +6.6% (FY09 yoy)
- SSS: +3.4%(4Q yoy), -0.4.% (FY09 yoy)
- Dramatic OPM growth of +2.7%p(4Q),+1.1%p(FY09)
 (PB expansion, logistics fee income, Lean Transformation)
- EBITDA margin

FY	08	FY 09				
4Q	FY 08	4Q	FY 09			
5.0%	6.0%	7.4%	7.0%			

• OPM of stores operated over 2years

FY	08	FY 09				
4Q	FY 08	4Q	FY 09			
2.6%	3.4%	6.0%	5.4%			

• Opened 6 new stores: 1store in 2Q, 5stores in 4Q

Other Business Division 2009 Results: 'Ready for diverse customer's needs'

Lotte onopping oo., Lte

Lotte Super

"Leading the market growth"

- Strong sales driven by change in consumption pattern
 - Top-line sales +33.9%(4Q), +33.1% (FY09)
 - SSS +2.9%(4Q), +3.4% (FY09)
- 80 new stores opened in 2009 to hit 190 stores in operation
- OPM: 1.6%(4Q), 2.2% (FY09)
 - OPM for stores operated over 2 years:

FY	08	FY 09				
4Q	FY 08	4Q	FY 09			
3.0%	3.0%	5.1%	4.6%			

Lotte Card

"Ready to become a major player"

- Revenue and transaction volume up, driven by increases in credit card usage
- Number of card holders increased to 9m (FY09)
 vs. 8m (FY08)
- Expanding M/S to 6.5%(FY09) vs. 6.3%(FY08)
- Delinquency ratio trend

FY08	FY09	FY09	FY09	FY09
4Q	1Q	2Q	3Q	4Q
1.90%	2.25%	2.41%	2.15%	

- However, facing pressure on margins due to:
 - 1) Increase in marketing cost (ex: DC Card promotion)
 - 2) Decrease on card commission rate for small scale vendors

Other Business Division 2009 Results: 'Ready for diverse customer's needs Lotte Shopping Co., Ltd

Lotte Homeshopping

"Sales growth to leverage Lotte Brand"

- Solid transaction volume growth (59.5%) for 4Q09 and 49.7% for FY09)
- Increased market share to 20.8% by year end versus 17.4% in 2008
- Strengthening Lotte brand name in online market and catalogue business

Seven Eleven (K-7)

"Searching for synergy within Lotte Shopping"

- Acquired Buy the Way SPA
- On the process to enhance synergy and profitability with existing Lotte retail business (ex:increasing joint purchasing with Lotte Mart)

Non-Operating Profit Analysis

(Unit: W bn)

Lotte Shopping Co.,Ltd

-7

-69

32

-67

-36

946

*** 41

	FY08 4Q FY09 4Q		FY08	FY09	
Operating Profit	213	260	768	879	
Non-Operating Profit	-2	-11	157	67	
Equity Method Gains	-7	19	111	138	
Lotte Card	14	18	125	126	
Lotte Midopa	9	8	32	30	
 Lotte Station Building 	5	5	17	17	

-3

-27

14

-12

211

3

-2

-21

11

-22

-17

249

-18

-47

43

-29

33

925

Lotte Homeshopping

** Oversea Business

Others

Others

Profit Before Tax

Interest Income

Interest Expense

^{*} Includes good will amortization amount of 10 bnW (quarterly)

^{**} Includes good will amortization amount of China Makro 3 bnW, Indonesia Makro 5 bnW (quarterly)

^{***} Includes 9 bnW gains from asset contribution (Foodstar, Lotte Engineering & Machinery MFG.)

^{****} Includes one-off gain of 37bnW from sale of land & property (Sales & Lease back for 3 discount stores)

BTW Inc.(Buy the Way) M&A

About BTW

■ Acquisition method : purchasing 100% ownership from Unitas for 274bnW

■ Financial Summary (FY08)

	B/S					
Current Asset	40	89				
		Non-current Liability	52			
Non-current Asset	204	Paid in capital	103			

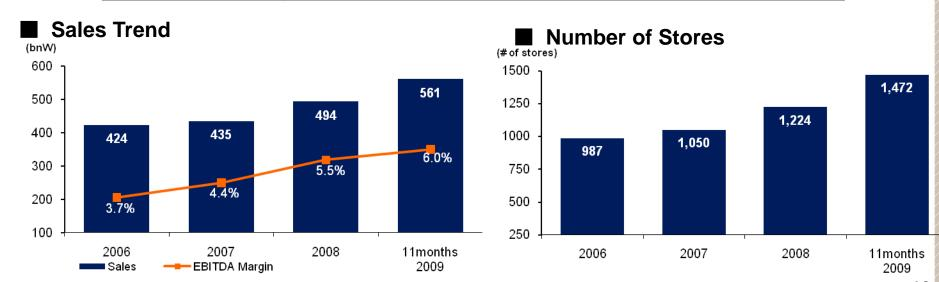
	1/5	3	(Un	nit:bnW)
	FY07		FY08	
	1 107	%	1 100	%
Sales	435		494	
GP	115	26.3	133	26.9
SG&A	117	26.9	126	25.4
ОР	-3	-0.6	7	1.5
EBITDA	19	4.4	27	5.5

^{*} B/S on consolidated base between BTW Holdings and BTW

Lotte Shopping Co.,Ltd

■ Company Summary

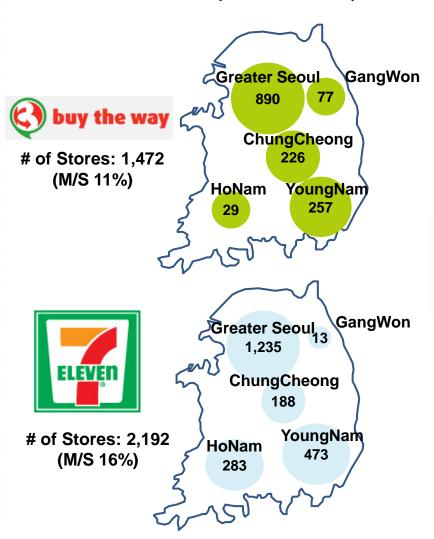
Name of company	BTW Inc.
Profile	 '90. June: Launched 'DongYang' mart under DongYang Group '03. Aug.: Changed name to 'Buy the Way' '06. July: 'UNITAS' acquired 100% stake of BTW '08. Jan.: Merged with 'BTW CVS Holdings'
# of Employee	• 344 (full-time employee, as of Dec. '08)
# of stores (Nov. '09)	 Total: 1,472 Direct: 38 stores (2.6%) Agent: 618 stores (42.0%) Franchise: 816 stores (55.4%)

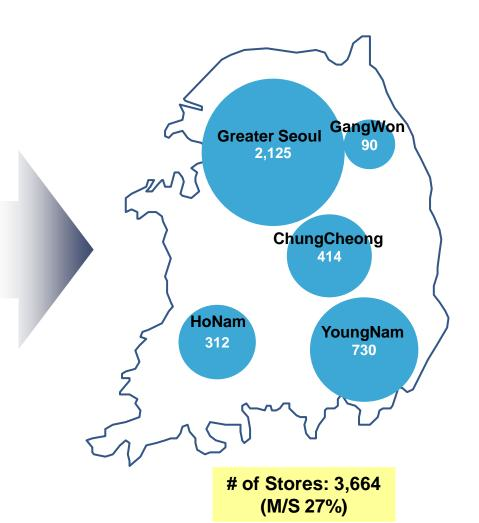


* Source : Company data

Lotte Shopping Co.,Ltd

Store Network (as of Nov.2009)





Why "BTW"?

■ BTW acquisition saves time in becoming top player

- Establish a bridgehead to become top player in the industry by increasing M/S from 16% to 27% after the acquisition
- Increases brand power of CVS operated by Lotte Shopping

Strengthens PB and Fresh Food business

- Expand SKU with Lotte's existing retail format
- Enhance margin through joint purchase

Leverage synergy effect

- Better efficiency expected through rearrangement of staff, MD, RFC
- Synergy with Lotte affiliates (IT, logistics, finance etc.)

Appendix

Income Statement

Lotte Shopping Co.,Ltd

Lotte														(Uni	t: KRV	V bn)
				2007					2008					2009		
Shopp	ing	1Q	2Q	3Q	4Q	YTD	1Q	2Q	3Q	4Q	YTD	1Q	2Q	3Q	4Q	YTD
	Gross sales	2,429	2,376	2,468	2,812	10,085	2,695	2,621	2,617	2,992	10,925	2,904	2,892	2,868	3,353	12,017
	Gross profit	697	696	705	825	2,923	787	776	763	893	3,219	859	863	839	1,015	3,576
	Oprerating profit	184	192	168	213	757	205	202	148	213	768	228	224	167	260	879
	(%)	7.6%	8.1%	6.8%	7.6%	7.5%	7.6%	7.7%	5.6%	7.1%	7.0%	7.9%	7.7%	5.8%	7.8%	7.3%
	EBITDA	250	265	245	299	1,059	277	281	233	312	1,103	313	313	262	362	1,250
	(%)	10.3%	11.2%	9.9%	10.6%	10.5%	10.3%	10.7%	8.9%	10.4%	10.1%	10.8%	10.8%	9.1%	10.8%	10.4%
	Profit before tax	232	242	205	280	958	305	239	170	211	925	257	255	184	249	946
	discontinued operation						-	1	1	-	2	1	1	3		5
	Net profit	172	180	152	188	692	227	168	124	224	743	192	200	147	184	722
Lotte																
Depart	ment			2007					2008					2009		
Store		1Q	2Q	3Q	4Q	YTD	1Q	2Q	3Q	4Q	YTD	1Q	2Q	3Q	4Q	YTD
Store	Gross sales	1,319	1,269	1,177	1,609	5,374	1,396	1,371	1,223	1,668	5,657	1,480	1,470	1,347	1,851	6,148
	Gross profit	430	424	384	534	1,772	457	457	400	553	1,866	489	489	441	616	2,034
	Oprerating profit	150	163	121	212	646	157	169	113	199	639	174	176	117	212	678
	(%)	11.4%	12.8%	10.3%	13.2%	12.0%	11.3%	12.4%	9.2%	11.9%	11.3%	11.8%	12.0%	8.7%	11.4%	11.0%
	EBITDA	182	197	157	251	786	190	204	150	245	789	215	219	161	259	854
	(%)	13.8%	15.5%	13.3%	15.6%	14.6%	13.6%	14.9%	12.3%	14.7%	13.9%	14.5%	14.9%	12.0%	14.0%	13.9%
	4			222					2222					2222		
Lotte N	lart			2007	40				2008	40				2009	40	
	0	1Q	2Q	3Q	4Q	YTD	1Q	2Q	3Q	4Q	YTD	1Q	2Q	3Q	4Q	YTD
	Gross sales	943	922	1,054	968	3,888	1,059	994	1,092	1,024	4,169	1,109	1,073	1,131	1,133	4,445
1	Gross profit	212	212	244	219	887	250	237	264	242	994	270	263	280	278	1,092
	Oprerating profit	31	27	38	9	105	41	28	29	12	111	46	38	41	44	169
	(%)	3.3%	2.9%	3.6%	1.0%	2.7%	3.9%	2.8%	2.7%	1.2%	2.7%	4.2%	3.5%	3.6%	3.9%	3.8%
	EBITDA	59	57	70	46	232	72	61	64	52	249	79	73	77	84	313
	(%)	6.3%	6.2%	6.6%	4.8%	6.0%	6.8%	6.2%	5.9%	5.0%	6.0%	7.2%	6.8%	6.8%	7.4%	7.0%

Capex*

(unit:bnW)

	2006 2007		2008	2009	
	Year End	Year End	Year End	Year End	
Department Store	395	596	589	624	
Discount Store	743	636	500	407	
Others	98	206	123	155	
Oversea Business	10	26	621	893	
Total	1,246	1,464	1,833	2,079	

^{*} Capex includes equity investment to subsidiaries

Store Network

Lotte Shopping Co.,Ltd

Domestic Stores

		2006	2007	2008		2009(E)		
		Year End	Year End	Year End	Opening acquisition/		Year End	
		Total	Total	Total	1H(E)	2H(E)	adjustments	Total(E)
Department Store	full-line store	20	21	22	-	1	-	23
	franchise store	3	3	3	-	-	-	3
	young plaza	1	3	3	-	-	-	3
	outlet mall	-	-	2	-	1	-	3
Discount Store		50	56	63	1	5	-	69
Supermarket		52	*79	110	30	50	-	190

^{*} acquired 14 Big Mart stores, and scrapped 1store

Oversea Stores

		2006	2007	2008	2009(E)			
		Year End	Year End	Year End	Opening acquisition/ Year		Year End	
		Total	Total	Total	1H(E)	2H(E)	adjustments	Total(E)
Department Store	Russia	-	1	1	-	-	-	1
	China	-	-	1	-	-	-	1
Discount Store	China	-	**8	8	1	2	****68	79
	Vietnam	-	-	1	-	-	-	1
	Indonesia		-	***19		-	-	19

^{**} acquired 8 CTA Makro stores in Beijing and Tianjin

^{***}acquired 19 Makro stores in Indonesia

^{****}acquired 65 Times stores in China

Balance Sheet

Lotte Shopping Co.,Ltd

(Unit:	KRW	bn)
--------	-----	-----

				(Unit: KKW bn)
2005	2006	2007	2008	* 2009
8,370	11,854	11,942	13,323	15,054
1,390	3,465	2,153	1,943	2,027
6,980	8,389	9,789	11,380	13,027
5,149	4,350	3,768	4,478	5,519
3,528	3,378	3,293	3,149	3,281
1,621	972	476	1,329	2,238
3,221	7,504	8,174	8,845	9,535
100	145	145	145	145
1,148	4,652	4,652	4,652	4,652
62	64	78	40	48
1,911	2,643	3,298	4,008	4,690
•	8,370 1,390 6,980 5,149 3,528 1,621 3,221 100 1,148 62	8,370 11,854 1,390 3,465 6,980 8,389 5,149 4,350 3,528 3,378 1,621 972 3,221 7,504 100 145 1,148 4,652 62 64	8,370 11,854 11,942 1,390 3,465 2,153 6,980 8,389 9,789 5,149 4,350 3,768 3,528 3,378 3,293 1,621 972 476 3,221 7,504 8,174 100 145 145 1,148 4,652 4,652 62 64 78	8,370 11,854 11,942 13,323 1,390 3,465 2,153 1,943 6,980 8,389 9,789 11,380 5,149 4,350 3,768 4,478 3,528 3,378 3,293 3,149 1,621 972 476 1,329 3,221 7,504 8,174 8,845 100 145 145 145 1,148 4,652 4,652 4,652 62 64 78 40

*Asset Revaluation not adopted

Thank You



Lotte Shopping Investor Relations

